

KSA992

Audio Frequency Low Noise Amplifier

Complement to KSC1845



1. Emitter 2. Collector 3. Base

PNP Epitaxial Silicon Transistor

Absolute Maximum Ratings T_a =25°C unless otherwise noted

Symbol	Parameter	Ratings	Units
V_{CBO}	Collector-Base Voltage	-120	V
V _{CEO}	Collector-Emitter Voltage	-120	V
V _{EBO}	Emitter-Base Voltage	-5	V
I _C	Collector Current	-50	mA
I _B	Base Current	-10	mA
P _C	Collector Power Dissipation	500	mW
T _J	Junction Temperature	150	°C
T _{STG}	Storage Temperature	-55 ~ 150	°C

Electrical Characteristics T_a =25°C unless otherwise noted

Symbol	Parameter	Test Condition	Min.	Тур.	Max.	Units
I _{CBO}	Collector Cut-off Current	$V_{CB} = -120V, I_{E} = 0$			-50	nA
I _{CEO}	Collector Cur-off Current	V _{CE} = -100V, I _B =0			-1	μΑ
I _{EBO}	Emitter Cut-off Current	V_{EB} = -5mA, I_{C} =0			-50	nA
h _{FE1}	DC Current Gain	V_{CE} = -6V, I_{C} = -0.1mA V_{CE} = -6V, I_{C} = -1mA	150 200	500 500	800	
V _{BE} (on)	Base-Emitter On Voltage	V_{CE} = -6V, I_{C} = -1mA	-0.55	-0.61	-0.65	V
V _{CE} (sat)	Collector-Emitter Saturation Voltage	I _C = -10mA, I _B = -1mA		-0.09	-0.3	V
f _T	Current Gain Bandwidth Product	V_{CE} = -6V, I_{C} = -1mA	50	100		MHz
C _{ob}	Output Capacitance	V_{CB} = -30V, I_{E} =0, f=1MHz		2	3	pF
NV	Noise Voltage	$V_{CE} = -5.0V, I_{C} = -1.0mA,$ $R_{G} = 100KW, G_{V} = 80dB,$ f = 10Hz to 1.0KHz		25	40	mV

h_{FE2} Classification

Classification	Р	F	E	
h _{FE2}	200 ~ 400	300 ~ 600	400 ~ 800	

Typical Characteristics

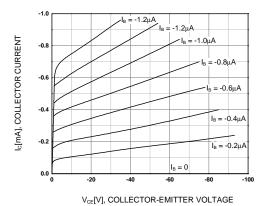


Figure 1. Static Characteristic

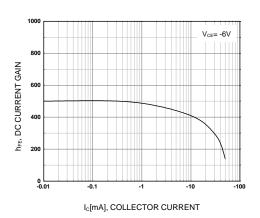


Figure 3. DC current Gain

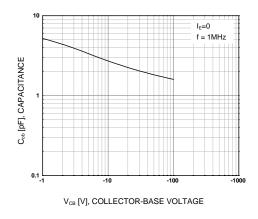


Figure 5. Collector Output Capacitance

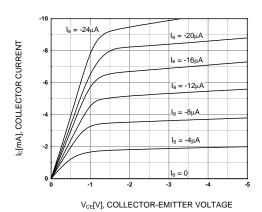


Figure 2. Static Characteristic

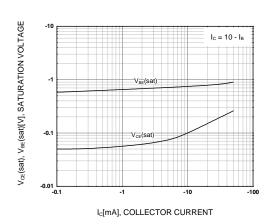


Figure 4. Base-Emitter Saturation Voltage Collector-Emitter Saturation Voltage

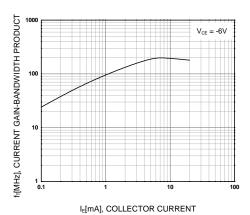


Figure 6. Current Gain Bandwidth Product

©2004 Fairchild Semiconductor Corporation Rev. B2, August 2004

Typical Characteristics (Continued)

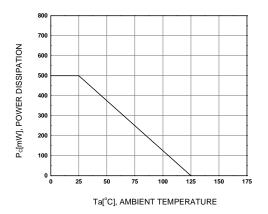
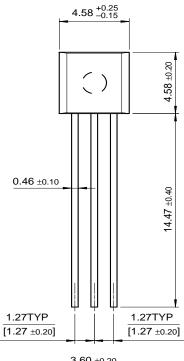
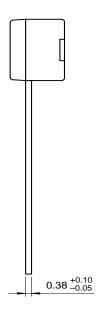


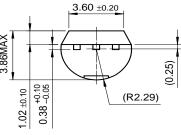
Figure 7. Power Derating

Package Dimensions

TO-92







TRADEMARKS

The following are registered and unregistered trademarks Fairchild Semiconductor owns or is authorized to use and is not intended to be an exhaustive list of all such trademarks.

$ACEx^{TM}$	FAST [®]	ISOPLANAR™	Power247™	SuperFET™
ActiveArray™	FASTr™	LittleFET™	PowerSaver™	SuperSOT™-3
Bottomless™	FPS™	MICROCOUPLER™	PowerTrench [®]	SuperSOT™-6
CoolFET™	FRFET™	MicroFET™	QFET [®]	SuperSOT™-8
CROSSVOLT™	GlobalOptoisolator™	MicroPak™	QS TM	SyncFET™
DOME™	GTO™	MICROWIRE™	QT Optoelectronics™	TinyLogic [®]
EcoSPARK™	HiSeC™	MSX™	Quiet Series™	TINYOPTO™
E ² CMOS™	I ² C™	MSXPro™	RapidConfigure™	TruTranslation™
EnSigna™	i-Lo™	OCXTM	RapidConnect™	UHC™
FACT™	ImpliedDisconnect™	OCXPro™	μSerDes™	UltraFET [®]
FACT Quiet Series™	1	OPTOLOGIC [®]	SILENT SWITCHER®	VCX TM
Across the board. Ar	ound the world.™	OPTOPLANAR™	SMART START™	
The Power Franchise	e [®]	PACMAN™	SPM™	
Programmable Active	e Droop™	POP™	Stealth™	

DISCLAIMER

FAIRCHILD SEMICONDUCTOR RESERVES THE RIGHT TO MAKE CHANGES WITHOUT FURTHER NOTICE TO ANY PRODUCTS HEREIN TO IMPROVE RELIABILITY, FUNCTION OR DESIGN. FAIRCHILD DOES NOT ASSUME ANY LIABILITY ARISING OUT OF THE APPLICATION OR USE OF ANY PRODUCT OR CIRCUIT DESCRIBED HEREIN; NEITHER DOES IT CONVEY ANY LICENSE UNDER ITS PATENT RIGHTS, NOR THE RIGHTS OF OTHERS.

LIFE SUPPORT POLICY

FAIRCHILD'S PRODUCTS ARE NOT AUTHORIZED FOR USE AS CRITICAL COMPONENTS IN LIFE SUPPORT DEVICES OR SYSTEMS WITHOUT THE EXPRESS WRITTEN APPROVAL OF FAIRCHILD SEMICONDUCTOR CORPORATION.

As used herein:

- 1. Life support devices or systems are devices or systems which, (a) are intended for surgical implant into the body, or (b) support or sustain life, or (c) whose failure to perform when properly used in accordance with instructions for use provided in the labeling, can be reasonably expected to result in significant injury to the user.
- 2. A critical component is any component of a life support device or system whose failure to perform can be reasonably expected to cause the failure of the life support device or system, or to affect its safety or effectiveness.

PRODUCT STATUS DEFINITIONS

Definition of Terms

Datasheet Identification	Product Status	Definition
Advance Information	Formative or In Design	This datasheet contains the design specifications for product development. Specifications may change in any manner without notice.
Preliminary	First Production	This datasheet contains preliminary data, and supplementary data will be published at a later date. Fairchild Semiconductor reserves the right to make changes at any time without notice in order to improve design.
No Identification Needed	Full Production	This datasheet contains final specifications. Fairchild Semiconductor reserves the right to make changes at any time without notice in order to improve design.
Obsolete	Not In Production	This datasheet contains specifications on a product that has been discontinued by Fairchild semiconductor. The datasheet is printed for reference information only.

Search:

Go

DATASHEETS, SAMPLES, BUY TECHNICAL INFORMATION APPLICATIONS DESIGN CENTER SUPPORT COMPANY INVESTORS MY F.

Home >> Find products >>

KSA992

PNP Epitaxial Silicon Transistor

Contents

Features

- Qualification Support
- •Product status/pricing/packaging •Order Samples
- Models

Features

Audio Frequency Low Noise Amplifier

• Complement to KSC1845

back to top

Product status/pricing/packaging

BUY

BUY

Datasheet Download this datasheet



e-mail this datasheet



This page **Print version**

Related Links

Request samples

How to order products

Product Change Notices (PCNs)

Support

Sales support

Quality and reliability

Design center

Product	Product status	Pb-free Status	Pricing*	Package type	Leads	Packing method	Package Marking Convention**
KSA992FBU	Full Production	Full Production	\$0.0265	<u>TO-92</u>	3	BULK	<u>Line 1:</u> A992 <u>Line 3:</u> F-&3
KSA992FTA	Full Production	Full Production	\$0.0265	TO-92	3	AMMO	<u>Line 1:</u> A992 <u>Line 3:</u> F-&3
KSA992PBU	Full Production	Full Production	\$0.0265	TO-92	3	BULK	Line 1: A992 Line 3: P-&3
KSA992PTA	Full Production		\$0.0265	<u>TO-92</u>	3	АММО	Line 1: A992 Line 3: P-&3

Ø		
Full Production		

^{*} Fairchild 1,000 piece Budgetary Pricing

** A sample button will appear if the part is available through Fairchild's on-line samples program. If there is no sample button, please contact a Fairchild distributor to obtain samples



Indicates product with Pb-free second-level interconnect. For more information click here.

Package marking information for product KSA992 is available. Click here for more information .

back to top

Models

Package & leads	Condition	Temperature range Vcc range Software ve		Software version	Revision date
		PSPICE			
TO-92-3	Electrical/Thermal	-55°C to 150°C	0V to -90V	9.2	Jan 3, 2003

back to top

Qualification Support

Click on a product for detailed qualification data

Product
KSA992FBU
KSA992FTA
KSA992PBU
KSA992PTA

back to top

© 2007 Fairchild Semiconductor

